400 Series Buccaneer





- IP68 rating tested at 1.054kg/sq cm (15lb/sq in) 10m depth for 2 weeks
- 0 IP69K, Tested in accordance with DIN 40050/Part 9 IP6k9k
- 0 2 and 3 Contact - 8A, 250V rating
- 0 4, 6 and 8 Contact - 5A, 125V rating
- 0 10 and 12 Contact - 1A, 50V rating
- 0 2.5mm contact engagement for electrical integrity 'Scoop proof' contacts
- 0 Contact inserts are part of body moulding
- 0 Cable range from 3 to 7mm
- 0 Overall length (flex + Inline) 80mm
- 0 Gold plated contacts
- 0 Diameter over coupling ring 19.1mm
- 0 Pre-wired, overmoulded cable assemblies
- Flex, Inline, Front Panel, Rear Panel and 0 PCB mounting body styles

- O Plug and Socket versions in all body styles
- Flame Retardant moulding material Polyamide UL94-V0
- 0 Contacts supplied separately (except PCB versions)
- Sealing caps available to maintain IP68 rating 0
- Secure sealing system Ó
- Crimp and solder contacts
- PCB mounting connector supplied with contacts pre-loaded
- Front and rear panel mounting panel connectors
- UL, CSA and VDE approvals 0
- EN60068-2-52 Test Kb Salt Mist (Cyclic) Marine Severity Level 1
- Smart options available with EEPROM memory chip

BUCCANEER FOR POWER

400 Series Buccaneer



Flex Cable Connector



PX0410

- Mates with Inline or Panel mounting versions PX0401, PX0411, PX0412 & PX0413
- Plug or socket
- O 2, 3, 4, 6, 8, 10 or 12 Contact
- Screw locking ring
- Contacts supplied separately



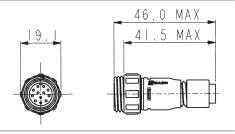


Inline Cable Connector



PX0411

- Mates with Flex Cable connectors PX0400, PX0402 & PX0410
- Plug or socket
- 2, 3, 4, 6, 8, 10 or 12 Contact
- For Inline cable connection
- Contacts supplied separately

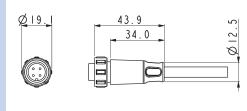


Pre Wired Flex Cable Connector



PX0400

- Overmoulded Flex connector for pre-wired cable assemblies
- Plug or socket
- Cable range 2.5 -9.0mm O/D
- 2, 3, 4, 6, 8, 10 or 12 Contact
- Mates with PX0401 & PX0411
 Inline connectors and
 PX0412 & PX0413 panel
 mounting connectors

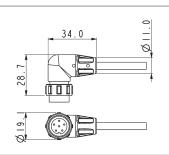


Pre Wired Flex Cable Connector



PX0402

- Right-angled overmoulded
- Flex connector for pre-wired cable assemblies
- Plug or socket
- Cable range 2.5 -9.0mm O/D
- 2, 3, 4, 6, 8, 10 or 12 Contact
- Mates with PX0401 & PX0411 Inline connectors and PX0412 & PX0413 panel mounting connectors



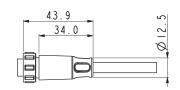
Smart Connector



PXS410

- Overmoulded pre-wired sealed connector
- 4, 6, 8, 10, 12 Contact
- Embedded memory chip through 1 wire EEPROM
- Mates with PX0401 & PX0411 Inline connectors and PX0412 & PX0413 panel mounting connectors





400 Series Buccaneer



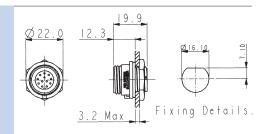
Front Panel Mounting Connector





PX0412

- Mates with Flex Cable connectors PX0410, PX0400 & PX0402
- Single hole fixing
- Contacts supplied separately
- 2, 3, 4, 6, 8, 10 or 12 Contact



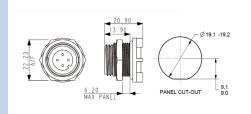
Rear Panel Mounting Connector





PX0413

- Mates with Flex Cable connector PX0410, PX0400 & PX0402
- Single hole fixing
- Contacts supplied separately
- 2, 3, 4, 6, 8, 10 or 12 Contact



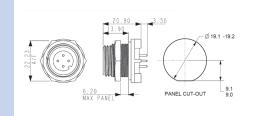
PCB Mounting Connector





PX0413

- Mates with Flex Cable connector PX0410, PX0400 & PX0402
- PCB Rear Panel mounting
- Straight PC spills
- Supplied with pre-loaded gold plated contacts
- 2, 3, 4, 6, 8, 10 or 12 Contact



Sealing Caps



PX0480 PX0480/1 PX0481 PX0484

- Maintains IP68 Rating of **Unmated Connectors**
- PX0480: Fits PX0412 (panel mounting)
- PX0480/1: Fits PX0401 & PX0411 (Inline)
- PX0481: Fits PX0400, PX0402 & PX0410 (flex connector)
- PX0484: Fits PX0413 (PCB and rear panel mount)

Gland Packs

Part No	Description
PX0482	Pack of 4 pairs cable glands and collets to suit cables from 3.0 to 5.0mm diameter.
PX0483	Pack of 4 pairs cable glands and collets to suit cables from 5.0 to 7.0mm diameter.

BUCCANEER FOR POWER 400 Series Buccaneer



Crimp Contacts

Contact	Current Rating	Plug Part No.	Socket Part No.	Pack Qty	Cable Acceptance (dia)
2, 3	8A	SA3350	SA3349	10	20 - 24 AWG
4, 6, 8	5A	SA3348	SA3347	10	22 - 26 AWG
10, 12	1A	SA3180	SA3179	10	24 - 28 AWG

Solder Contacts

Contact	Current Rating	Plug Part No.	Socket Part No.	Pack Qty	Cable Acceptance (dia)
2, 3	8A	SA3350/1	SA3349/1	10	20 - 24 AWG
4, 6, 8	5A	SA3348/1	SA3347/1	10	22 - 26 AWG
10, 12	1A	SA3180/1	SA3179/1	10	24 - 28 AWG

Insertion / Extraction

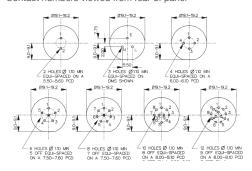
	Contacts	Contact Rating	Colour	Part No
Insertion/Extraction Tool	4,6,8	8A	Blue	13027/2
Insertion/Extraction Tool		5A	Red	13027/1
Insertion/Extraction Tool		1A	Green	13027

Crimp tools

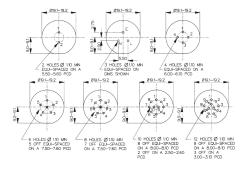
	Contacts	Contact Rating	Colour	Part No
Positioner Positioner Positioner 8 Indent Crimp Tool for	2,3 4,6,8 10,12 use with pos	8A 5A 1A sitioners	Blue Red Green	14025/8AMP 14025/5AMP 14025/1AMP 14025

PX0413 PCB Contact Layout

Sockets Contact numbers viewed from rear of panel



Plugs Contact numbers viewed from rear of panel





2 Contact (8 Amp)



3 Contact (8 Amp)



4 Contact (5 Amp)



6 Contact (5 Amp)



8 Contact (5 Amp)



10 Contact (1 Amp)



12 Contact (1 Amp)

BUCCANEER FOR POWER

400 Series Buccaneer

Specifications



Electrical:

 No. Contacts:
 2, 3
 4, 6, 8
 10, 12

 Current Rating:
 8A
 5A
 1A

 Voltage Rating:
 250V AC/DC
 125V AC/DC
 50V AC/DC

Contact Resistance: $<5m\Omega$

Insulation Resistance: $>10^6 M\Omega$ (@ 500V DC)

AC Breakdown voltage: 2.5kV Cycles: >1000

Operating Temperature:

Flex and panel types -40°C to +80°C Overmoulded -20°C to +60°C

Approvals:

SUL (Underwater Laboratories) E214972
CSA (Canadian Standards Associations) 1273303
VDE (Verband der Elektrotechnik) 40002226

Overmoulded cable assemblies approvals to customer requirements.

Material:

Flex and panel types:

Body Mouldings: Polyamide
Flammability Rating: UL94V-0
LIV Posistance: To EN 5002

UV Resistance: To EN 50021:1999

Overmoulded types:

Body Mouldings: Polyurethane Flammability Rating: UL94V-HB

Contacts: Copper alloy, Gold plated

O Rings: Nitrile

Panel Sealing O Ring: Nitrile

RoHS Compliant

Smart Connector EEPROM:

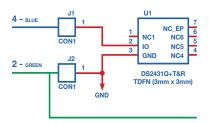
1024 - Bit Memory

1 - Wire

Can be Write Protected

Manufacturer - Maxim Intergrated

Part Number - 0S2431



Mechanical:

Sealing: IP69K, Tested in accordance with DIN

40050/Part 9 IP6k9k

IP68, EN60529:1992+A2:2013 tested

@ 1.054kg/sq cm

(15lb/sq in) 10m depth for 2 weeks

Salt Mist: EN60068-2-52 Test Kb Salt Mist

(Cyclic) Marine Severity Level 1

Cable Acceptance: 3.0 - 7.0mm

Contact Accommodation: 2, 3 Contact, 20 - 24 AWG

4, 6, 8 Contact, 22 - 26 AWG 10, 12 Contact, 24 - 28 AWG

Termination: Crimp, solder and PCB

Insertion/Withdrawal Force:

 No. Contacts:
 2
 3
 4
 6
 8
 10
 12

 Insertion Force (typ):
 19N 25N 27N 27N 28N 55N 62N

 Withdrawal Force (typ):
 12N 17N 17N 21N 22N 25N 29N

Tightening Torques: Panel mount (PX0412)

Rear fixing nut: 1.0-1.1Nm (9lbf.in.)

Panel mount (PX0413)

Front fixing nut: 1.0-1.1Nm (9lbf.in.)

Cable Retention force:

3.0mm dia 60N 4.0 to 7.0mm dia 80N

Rear panel thread PX0412: M16x1.5

Panel thread PX0413: 18.97x26TPI Whitworth form to

BS84 med fit

Dimensions:

Overall dimensions of connectors when mated together

Flex + Inline 80mm
Dia. over coupling ring 19.1mm

Dia. over coupling ring

Plug	1	Wire Colour
	- 1	
1	1	Red
2		Green
3	- 1	Yellow
4	1	Blue
5	- 1	White
6	- 1	Black
7	- 1	Brown
8	- 1	Violet
9		Orange
10	- 1	Pink
11		Turqouise
12	- 1	Grey

BUCCANEER FOR POWER 400 Series Buccaneer





Standard:

PX041X /	XX	X	/	XXXX
Body Styles PX0410 = Flex body PX0411 = Inline body PX0412 = Front panel mounting body PX0413 = Rear panel/PCB mounting body	02 03 04 06 08 10 12	Contact Type P = Plug, S = Socket		For PX0410 and PX0411 cable connectors - Cable Entry Size: 3035 = 3.0 - 3.5mm (Light Grey) 3540 = 3.5 - 4.0mm (Grey) 4045 = 4.0 - 4.5mm (Green) 4550 = 4.5 - 5.0mm (Red) 5055 = 5.0 - 5.5mm (Yellow) 5560 = 5.5 - 6.0mm (Blue) 6065 = 6.0 - 6.5mm (White) 6570 = 6.5 - 7.0mm (Black)
Examples: PX0410/10S/4045 = Flex cable connector, 10 socker collet for cables between 4.0 and 4.5mm diameter (socker) PX0412/08P = Front panel mounting connector, 8 Pl (supplied less contacts.) PX0413/06P = Rear panel mounting connector, for 6 (supplied less contacts). PX0413/04P/PC = Rear panel/PCB connector, 4 Plu (supplied with contacts loaded).	supplied less contacts). lug contacts Plug contacts			Cable gland and collet supplied in colour coded pairs. For PX0413 PCB/Rear Panel Mount: PC = Pre-loaded PC Plugs Blank = no Plugs supplied For PX0412 Front Panel Mount: Suffix not required - leave blank

Pre Wired Variation:

PX040X	/	XXX	/	XX	/	X
Body Styles		Length		Number of Contacts		Contact Type
PX0400 = Pre Wired Flex Cable Connector PX0402 = Pre Wired Flex Cable Connector - Right angle		001 = 1m 002 = 2m 003 = 3m 015 = 15m		02 03 04 06 08 12		P = Plug S = Socket

Smart:

PXS410	/	XX ,	/ xx	/	X
Body Styles PXS410 = Flex body		Cable length 02 = 2m 03 = 3m 05 = 5m 10 = 10m	04 06 08 10 12		Contact Type P = Plug S = Socket

PXS410/02/04/P = Smart flex cable connector, 2m cable to free end, 4 Plug contact